

NOVASARCHITECTURAL

DOOR CONTROLS

2016





1500 Series Door Closers

1500 Series door closers are a power adjustable surface mounted hydraulic door closer. Applications include regular arm, parallel arm, top jamb, track arm, delayed action and adjustable backcheck function.

THE REAL PROPERTY OF

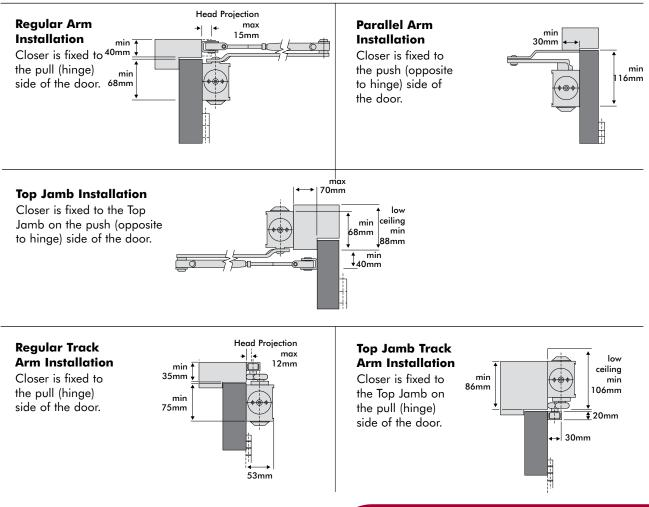
Door Closer Selection Chart

	Regular Arm/Top Jamb			Paral	lel Arm/Trac	k Arm	
Size	Interior	Exterio	r Door	Interior	Exterio	r Door	Door Weight
	Door	Swing In	Swing Out	Door	Swing In	Swing Out	Kg.
2	900	800	700	800	700	600	25-45
3	1050	900	800	900	800	700	40-60
4	1200	1050	900	1050	900	800	55-75
5	1350	1200	1050	1200	1050	900	70-90

Maximum door width dimension in mm

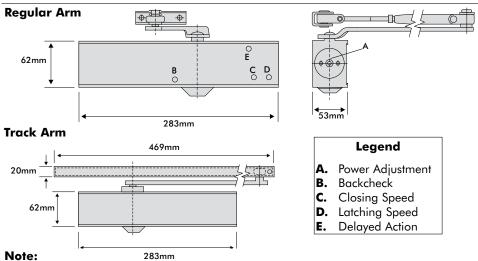
Door Closer Applications

Mounting Details





Technical Data – Limiting Dimensions



Specification of track arm and parallel arm applications should consider the single strength reduction in power.

A. Power Adjustment

Simple adjustment by rotation of a captive screw adjusts the size of the closer to the desired strength. 1500BC (size 2-5), 1500DA and 1500TR (size 1-4).

B. Backcheck

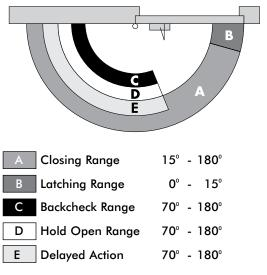
Adjustable backcheck provides cushioning effect on opening to give protection to the door and fittings. **C. Closing Speed**

Captive value is conveniently located on the face of the door closer to control the closing speed. **D. Latching Speed**

- A separate adjustment valve to accelerate or decelerate the door to ensure positive latching.
- E. Delayed Action

Delays the closing action of the door to allow slow moving traffic to pass.

Adjustment Details



Mechanism & Case

High Pressure diecast aluminium body, rack and pinion hydraulic controlled piston door closer. Reversible for left-hand and right-hand doors.

Ordering Procedure

Cat. No.	Description	Finish
1500BC	Door Closer Adj (2-5)	SIL/SSS/PSS
1500DA	Door Closer Adj (1-4)	SIL/SSS/PSS
1500VTRB	Track Arm Door Closer (1-4)	SIL/SSS/PSS

Accessories to suit 1500 Series Closer

FIIIISII		
Finish		
1500 - 40	Cover	SSS/PSS
1500 - 30	Parallel Arm Bracket	SIL
1500 - 20	Drop Plate to suit	SIL
1500 - 11	Track Arm Assembly	SIL
1500 - 10	Hold Arm Open to suit	SIL

SIL	Silver
SSS	Satin Stainless Steel
PSS	Polished Stainless Steel

Fire Rating



FIRE DOORS

Approved on fire door assemblies up to 2 hours in accordance with Australian Standard AS 1905 - Part 1 - Fire resistant door sets.



1300 Series Door Closer

The Novas 1300V Series Hydraulic Door Closer comes with a slimline body, compact in size and with power adjustment for maximum flexibility. Applications include regular arm, parallel arm, top jamb, track arm and adjustable backcheck function.



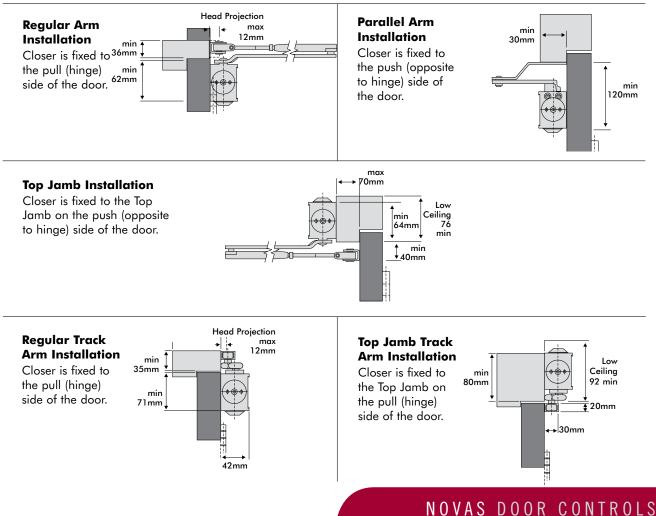
Door Closer Selection Chart

	Regular Arm/Top Jamb			Parallel Arm/Track Arm			
Size	Interior	Exterio	r Door	Interior	Exterio	r Door	Door Weight
	Door	Swing Out	Swing In	Door	Swing Out	Swing In	Kgs
2 3 4	900 1050 1200	800 900 1050	700 800 900	800 900 1050	700 800 900	600 700 800	25-45 40-60 55-75

Maximum door width dimension in mm

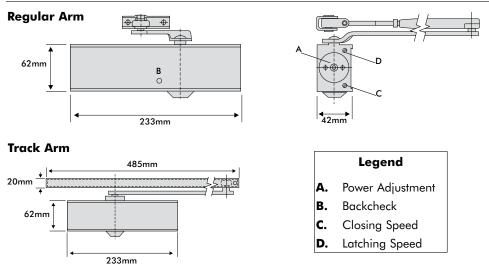
Door Closer Applications

Mounting Details





Technical Data – Limiting Dimensions



Note:

• Specification of track arm and parallel arm applications should consider the single strength reduction in power.

• The 1300V Door Closer is **not** available with delayed action function.

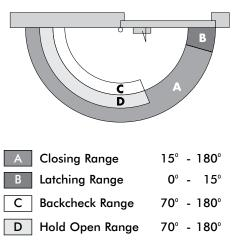
A. Power Adjustment

Simple adjustment by rotation of a captive screw adjusts the size of the closer to the desired strength. 1300VBC (size 2-4), 1300VTR (size 1-3).

- **B. Backcheck**
- Adjustable backcheck provides cushioning effect on opening to give protection to the door and fittings. C. Closing Speed
- Captive valve is conveniently located on the end of the door closer to control the closing speed.
- D. Latching Speed

A separate adjustment valve to accelerate or decelerate the door to ensure positive latching.

Adjustment Details



Mechanism & Case

High Pressure diecast aluminium body, rack and pinion hydraulic controlled piston door closer. Reversible for left-hand and right-hand doors.

Ordering Procedure

Ordering	Procedure	
Cat No. 1300VBC 1300VTRB	Description Doorcloser Adj (2-4) Track Arm Door Closer (1-3)	Finish SIL/SSS/PSS) SIL/SSS/PSS
Accessorie	es to suit 1300V Serie	s Closer
1300 - 10 1300 - 11 1300 - 20 1300 - 30 1300 - 40	Hold Arm Open to suit Track Arm Assembly Drop Plate to suit Parallel Arm Bracket Cover	SIL SIL SIL SIL SSS/PSS
Finish		
SIL SSS PSS	Silver Satin Stainless Steel Polished Stainless Steel	

Fire Rating



FIRE DOORS

Approved on fire door assemblies up to 2 hours in accordance with Australian Standard AS 1905 - Part 1 - Fire resistant door sets.



1000 Series Door Closer

The 1000 series doorcloser is a fixed strength hydraulic door closer. Applications include regular arm, parallel arm, top jamb, track arm and adjustable backcheck function.



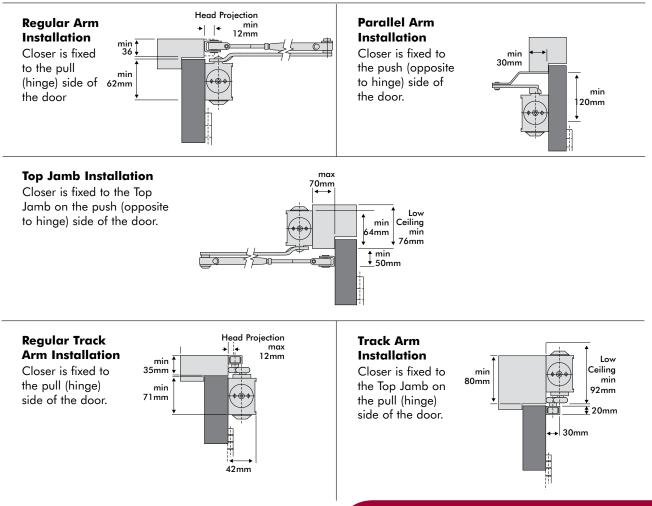
Door Closer Selection Chart

	Regular Arm/Top Jamb			Paral	lel Arm/Trac	k Arm	
Size No.	Interior Door	Exterio Swing Out	r Door Swing In	Interior Door	Exterio Swing Out	r Door Swing In	Door Weight Kg.
3	1050	900	800	900	800	700	40-60

Maximum door width dimension in mm

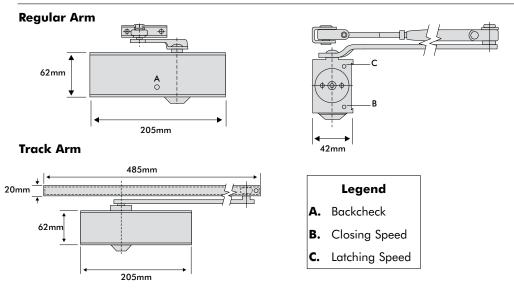
Door Closer Applications

Mounting Details





Technical Data – Limiting Dimensions



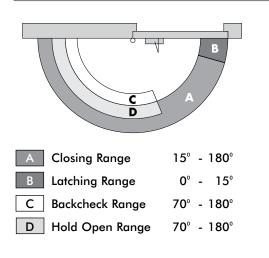
Note:

Specification of track arm and parallel arm applications should consider the single strength reduction in power.

- A. Backcheck
- Adjustable backcheck provides cushioning effect on opening to give protection to the door and fittings. **B.** Closing Speed
- Captive valve is conveniently located on the end of the door closer to control the closing speed.
- C. Latching Speed

A separate adjustment valve to accelerate or decelerate the door to ensure positive latching.

Adjustment Details



Ordering Procedure

Cat. No.	Description Fixed Strength	Finish
1003ABC	Size 3 closer	SIL/SSS/PSS
1003ABCTR	Size 3 Track Arm Closer	SIL/SSS/PSS

Accessories to suit 1000 Series Closer

1000 - 10	Hold Operation Arm	SIL
1000 - 11	Track Arm Assembly	SIL
1000 - 20	Drop Plate	SIL
1000 - 30	Parallel Arm Bracket	SIL
1000 - 40	Cover	SSS/PSS

Finish

SIL	Silver
SSS	Satin Stainless Steel
PSS	Polished Stainless Steel

Mechanism & Case

High Pressure diecast aluminium body, rack and pinion hydraulic controlled piston door closer. Reversible for left-hand and right-hand doors.

Fire Rating



FIRE DOORS

Approved on fire door assemblies up to 2 hours in accordance with Australian Standard AS 1905 - Part 1 - Fire resistant door sets.



3000 Series Door Closers

The Novas 3000 series door closers have been designed for usage where economy and ease of installation are the absolute requirements. The closers are smaller in size and have efficient mechanisms giving a powerful performance.



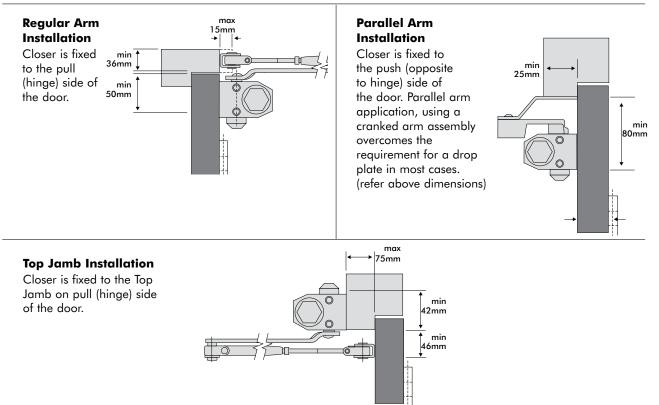
Door Closer Selection Chart

	Reç	jular Arm	Para		
Cat. No.	Interior Door	Exterior Door	Interior Door	Exterior Door	Door Weight Kg.
3003	1050	900	900	800	40-65

Maximum door width dimension in mm

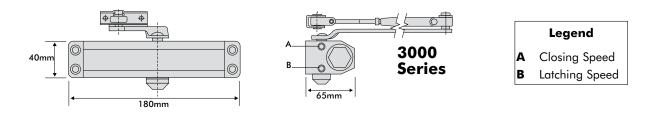
Door Closer Applications

Mounting Details – 3000 Series





Technical Data – Limiting Dimensions



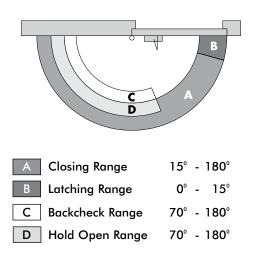
A Closing Speed

Captive valve is conveniently located on the end of the door closer to control the closing speed.

B Latching Speed

A separate adjustment valve to accelerate or decelerate the door to ensure positive latching.

Adjustment Details



Ordering Procedure

Cat. No.	Description	Finish	-
	Fixed Strength		
3003BC	Size 3 door closer with backcheck	SIL	

Accessories to suit 3000 Series Closer

3000 - 10	Hold Open Arm	SIL
3000 - 30	Parallel Arm Bracket	SIL

Finish

SIL Silver

Mechanism & Case

High Pressure diecast aluminium body, rack and pinion hydraulic controlled piston door closer. Reversible for left-hand and right-hand doors.

FIRE DOORS

Fire Rating - 3003BC only



Approved on fire door assemblies up to 2 hours in accordance with Australian Standard AS 1905 - Part 1 - Fire resistant door sets.



8000 ADJ Series Transom Closers

3 in 1 Transom Closer

3 units will give you the function, strength and flexibility previously required by 9 separate fixed strength closers.

The 8000 ADJ has a spring power adjustment which allows you to pre-adjust your closer to the desired strength to suit your application. No more issues in those difficult door applications with outside winds or inside air conditioning affecting your decision which size transom closer to use.

For convenience, the Novas 8000 ADJ is factory set to size 1. By turning the spring power adjustment screw clockwise, sizes 2 & 3 can be easily set.

The Novas fully concealed 8000 ADJ transom closer is designed to provide positive centring and door control on manually operated single or double action internal and external Aluminium doors.

With the 8000 ADJ you have the maximum flexibility to adjust the strength of closer function on site.

It is recommended that a door stop be installed to provide a positive backstop to prevent damage to door furniture and finished wall surfaces.

Features

- 500,000 cycle tested
- Maximum flexibility on site
- Option NHO, HO 90° and HO 105°





Simple adjustment for spring strengths from 1 to 3.

8000 ADJ Transom Closer Specifications

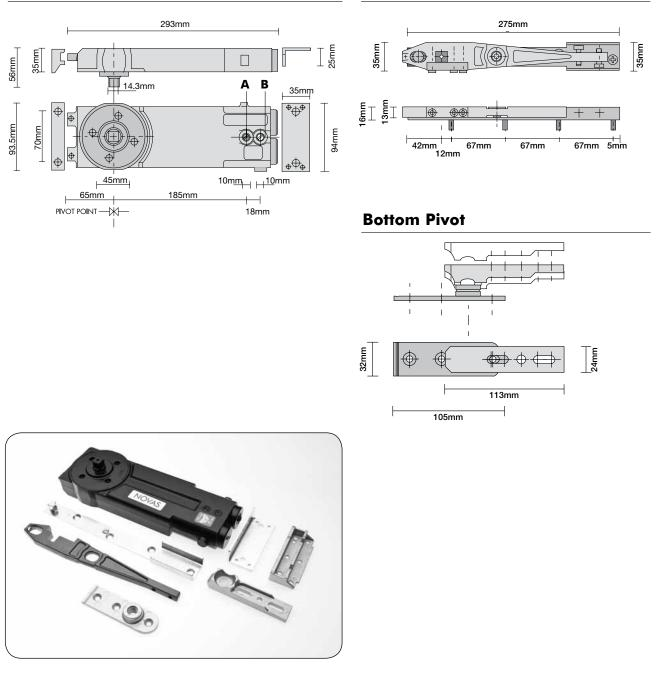
Hydraulic Unit Spring Strength			Door	
Size	Spring Strength	Closing Force (In kpm)	Maximum Width mm	Maximum Weight kg.
1	Light	1.73	950	60 - 80
2	Regular	2.34	1150	80 - 120
3	Heavy	3.16	1250	100 - 150



8000 ADJ Series Transom Closers

Technical Data

Side Load Arm



Ordering Procedure

Cat. No.Description8000ADJNHONovas Adjustable Transom Closer Size 1-3 Non Hold Open 68000ADJ90HONovas Adjustable Transom Closer Size 1-3 90 Deg Hold Open 68000ADJ105HONovas Adjustable Transom Closer Size 1-3 105 Deg Hold Open 6



Novas Door Controls

Novas Hydraulic door closers are designed to suit various residential and commercial applications. By definition, door closers are used to close hinged leaf doors after they have been manually opened. The smooth closing operation is controlled by the adjustable hydraulic rack and pinion mechanism.

In choosing a closer style for a particular application consideration should be given to the type of door being controlled, frame condition, aesthetic and the control features required by the end user.

The size and weight of the door is the main consideration in selecting a closer of the correct strength. Recommended door widths for each closer assume normal operating conditions. If a door is of exceptional height, weight, special construction, or if air pressure differentials exist, a more powerful closer should be considered.

A door closer effectively increases the loading on door hinges and their rate of wear. It is recommended that any door fitted with a door closer should use three or more Novas Ball Bearing/Sintered Bearing Hinges.

It is essential that the door be clear in the door frame and when fitted with a lock the latch bolt must engage freely with the strike.

Floor or wall mounted doorstops should be fitted to prevent possible damage to the door frame and fitted hardware.

Services

Novas Architectural offers a fully comprehensive (free of charge) specification/door scheduling service to meet your specific project requirements. Door schedules are prepared by our scheduling team who are all design and/or industry trained professionals. Please contact your local Novas Architectural representative for assistance.

Guarantee

Novas Architectural guarantee all their products against defects in workmanship and materials subject to inspection and confirmation of fair wear and tear within the normal working life of the product.

Novas Architectural assumes no liability for:

- 1. Improper installation or failure to follow fitting instructions.
- 2. Product failure due to improper maintenance or unfair wear and tear.
- 3. Indirect or consequential loss or damage.
- 4. Cost of removal and/or replacement.
- 5. Cost of freight and/or travelling expenses.
- 6. Some plated finishes are classified as soft finishes. Deterioration is possible under some climatic conditions and cannot be unconditionally guaranteed.

Consult your local Novas Architectural Representative or Agent for advice on all finishes.

Contact Details

Novas Architectural Unit 4, 5-7 Becon Court, Hallam, Victoria 3803. Phone: 03 9709 3200 Fax: 03 9702 3595 Email: sales@novas.com.au Web: www.novas.com.au